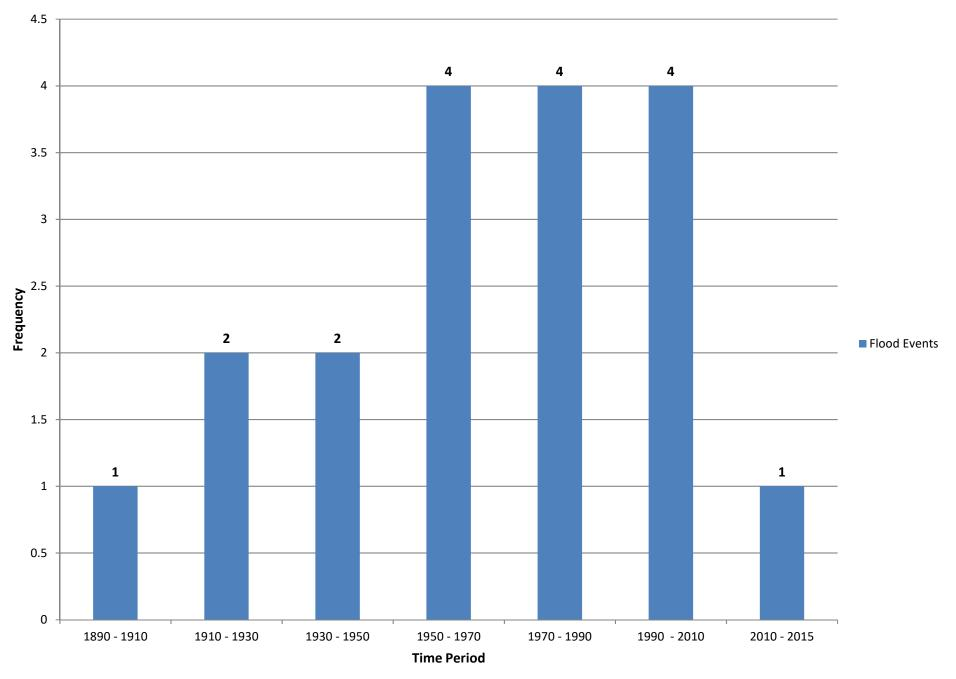
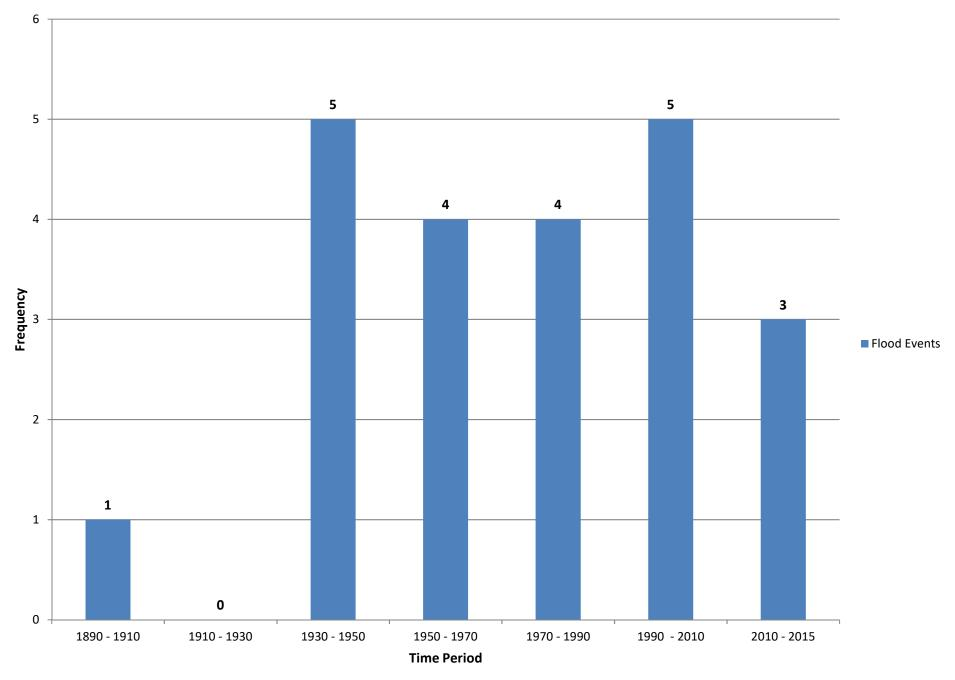
FLOOD CONSULT

"A better understanding of flood risk, resilience & resistance measures"

Carlisle Flood Events



York Flood Events

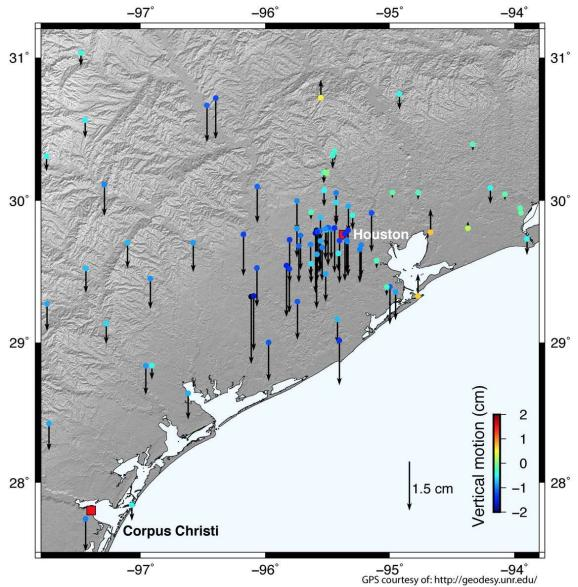


Texas Flood - Hurricane Harvey

Around 150 trillion litres of water was left behind by the hurricane, four times the amount left by Hurricane Katrina in 2005.

28000 square miles of Houston was flooded adding around 137.5 billion tons to the landmass of the southern US region.

GPS data collected from stations around Houston detected the area had been depressed 2cm under the weight of the water deposited by Harvey.



Carmarthen Flood October 13th 2018

Rainfall in the Afon Twyi catchment was largely in excess of 150mm widespread in 48 hours. Libanus in the Brecon Beacons recorded 182mm in 48 hours, the average for the month of October is 169mm.

River levels within Carmarthen Town peaked at around 7.2m above bed level following the high tide at 9:50pm. This exceeded the level recorded during the great flood of 1987, the worst in recorded history in the town.

Defences built after the 1987 flood event were overtopped leading to inundation of Pensarn business park and surrounding area.

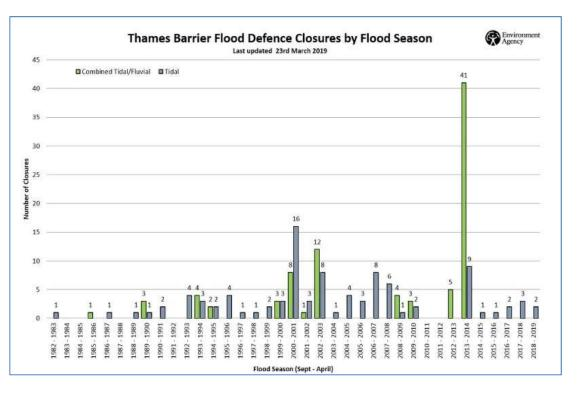


River Thames Tidal Barrier Closures

The Thames Barrier has been closed 184 times since it became operational in 1982 (correct as of March 2019). Of these closures, 97 were to protect against tidal flooding and 87 were to protect against combined tidal/fluvial flooding.

The barrier closed more times in February 2014 (28) than the previous record for a whole winter (24 in 2000-01).

The Thames Barrier closed 50 times in 2014 - already a record for a single year. This period of closures is comparable to 40% of the total closures from when operation began in 1982.



Background

- Critical National Infrastructure (CNI)
- Determine flood risk at a site specific level
- Provide flood resilience/resistance measures

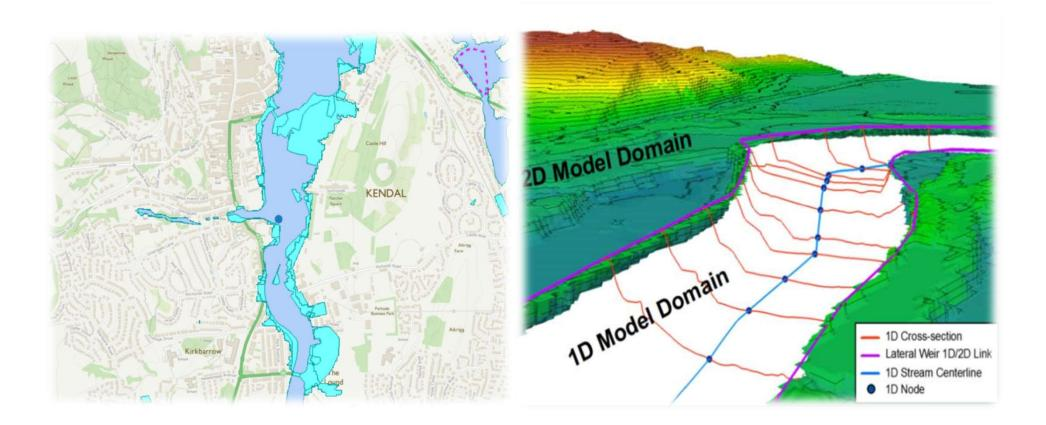
FLOOD



Site Specific Flood Risk

- Based on the best available data
- Fluvial, pluvial or coastal/tidal and combinations
- EA, SEPA, NRW & Local Authorities

FLOOD



Onsite Survey

- Site specific GPS ground level survey
- Identify critical/vulnerable assets
- Provide flood resilience/resistance measures
- Recommend competent companies

FLOOD



CONSULT

Flood Mechanisms

Primary Natural Mechanisms

- Fluvial (Rivers)
- Coastal/Tidal (Sea)
- Pluvial (Surface Water)

Primary Artificial Mechanisms

- Reservoir Breach/Dam Break
- Canal Failure
- Secondary Mechanisms
 - Groundwater (Rising Water Table)
 - Sewer Flooding

Fluvial Flooding

- Prolonged, heavy rainfall in the catchment.
- Flow of the natural river channel is exceeded.
- Water overspills on the surrounding land.
- Duration: up to several weeks
- Flood warning given days in advance.

FLOOD



Coastal/Tidal Flooding

- Combination of weather elements: low pressure, driving winds, astronomic tides.
- Weather elements cause the sea surface to rise (storm surge).
- Storm surge overwhelms low lying coastlines.
- Duration: peak storm surge can last up to 2 hours.
- Flood warning given days in advance.

FLOOD



Pluvial (Surface Water) Flooding

- Prolonged heavy rainfall or extreme sudden bursts (cloud burst).
- Natural ground drainage and local drainage network overwhelmed.
- Surplus water pools on the ground surface.
- Duration: usually up to 30 minutes
- Flood warning not given due to spontaneity of events.

FLOOD



CONSULT

FLOOD

Flood Defence Techniques

Flood Resistance - A flood resistant building is constructed in such a way to prevent entry of water in to the structure and damaging its fabric/contents.

Flood Resilience - A flood resilient building is designed and constructed to reduce the impact of flood water entering the building so that no permanent damage is caused, structural integrity is maintained and drying and cleaning is easier.



CONSULT

Entrance point protection





CONSULT Entrance point protection









CONSULT Flood glazing doors and window



CONSULT Cable Entry Sealing



CONSULT Sealing Cable Entries Example



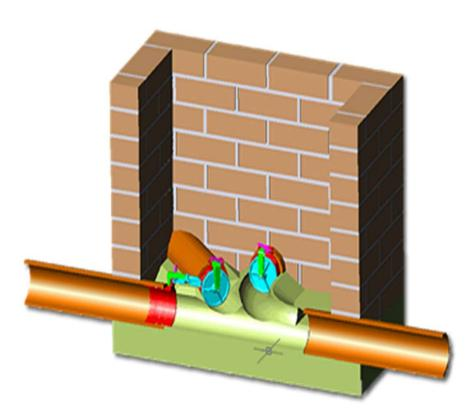
CONSULT Sealing Cable Entries Example



CONSULT Vents / Pumps



CONSULT Non Return Valves





CONSULT Flood Membrane Example



7kN block (high density) under test . 20 l/hr seepage at 1m head of water.



Michelmersh facing brick under test. 3.5 I/hr seepage at 1m head of water.



CONSULT Flood Proof Cabinets Example



CONSULT Flood Proof Cabinets Example



CONSULT Flood Gate Examples





CONSULT

Demountable Barrier Systems – Permanent Foundation





CONSULT Demountable Barrier Systems – No Foundation





CONSULT Demountable Barrier System – Case Study



CONSULT Onsite Flood Testing Examples



CONSULT

Flood Resilience

• Flooring

- Avoid the use of carpets, wooden or water absorbent materials
- Use ceramic tiles, vinyl or painted flooring where possible
- Retractable rugs instead of carpet
- Walls
 - Avoid standard gypsum based plaster or water absorbent materials
 - Use lime based plaster, cement render or plastic superficial sheeting
- Planning
 - Create a flood plan which can include:
 - Moving vulnerable contents
 - \circ Turning off utilities
 - Installing flood protection measures
 - Create a safe route of egress
 - Plan property reoccupation